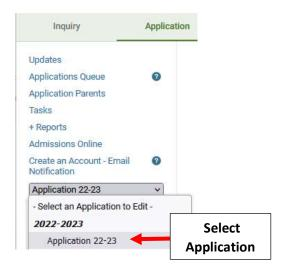
Copy Application Packet in in FACTS SIS

Please Note: New School Year MUST be Created before a New Application Packet is Created

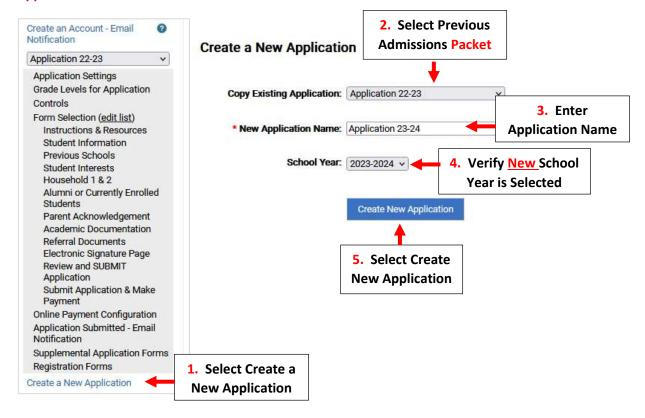
Once logged into FACTS please select Admissions > Application and Enrollment and Select Application



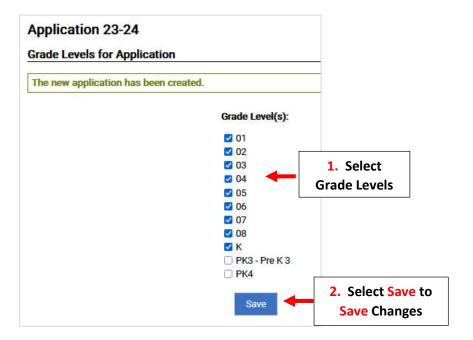
Select the most Recent Application in use



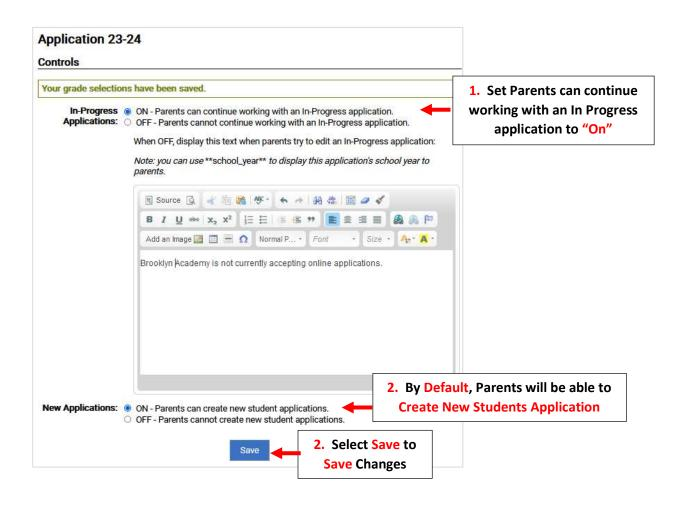
Select Create a New Application. Select Previous Admissions Packet under Copy Existing Application Dropdown. Enter New Application Name, Verify New School Year is Selected and Select Create New Application



Select Grade Levels to Include in Application and Select Save to Save Changes



Set Parents can continue working with an In Progress application to "On". By Default, Parents will be able to Create New Students Application once setting are Saved. To Prevent Parents from creating a New Application, Select "Parents cannot create new student applications". Select Save to Save Changes



To Close the Previous Year's Application, Select the Application Packet and select Controls.

Select OFF for "Parents cannot continue working with an In-Progress application". Select OFF for "Parents cannot create new student applications. Select Save to Save your Changes

